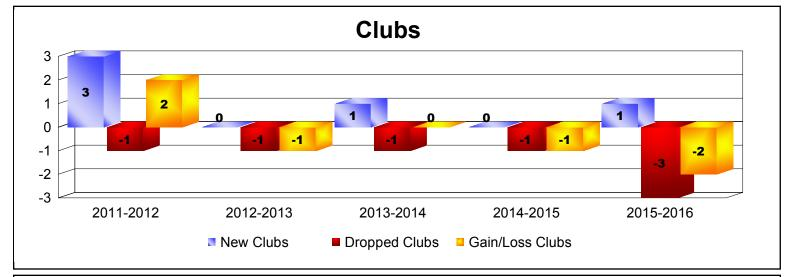
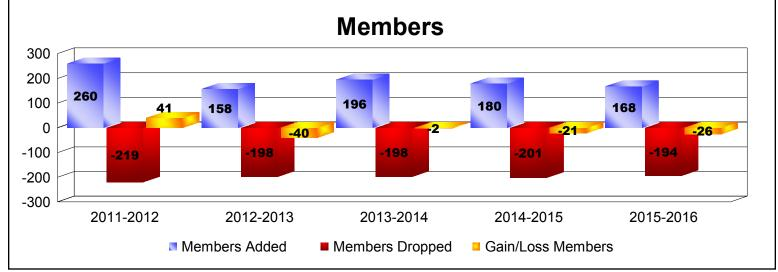
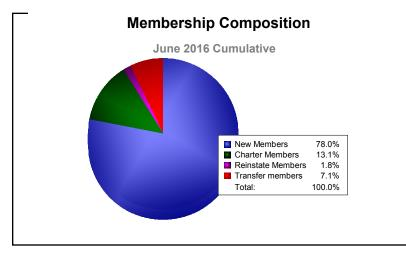
District 201V5

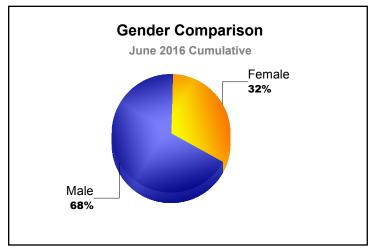
As of June 2016 Cumulative

Year	New Clubs	Dropped Clubs	Gain/ Loss Clubs	New Members	Charter Members	Reinstate Members	Transfer Members	Total Member Added	Total Members Dropped	Gain/ Loss Members
2011-2012	3	-1	2	141	100	5	14	260	-219	41
2012-2013	0	-1	-1	140	2	4	12	158	-198	-40
2013-2014	1	-1	0	125	40	10	21	196	-198	-2
2014-2015	0	-1	-1	141	4	1	34	180	-201	-21
2015-2016	1	-3	-2	131	22	3	12	168	-194	-26
Average	1	-1	0	136	34	5	19	192	-202	-10









MBR0065 Page 1 of 1 9/15/2016 10:43:04AM